

Outdoor Unmanaged PoE Switch



Quick Installation Guide

Rev.: 1.1

INTRODUCTION

The AW-FGT-103C-250 is an 8 port 10/100BaseT PoE switch capable of feeding 15.4/30W (54V max. per port) power to Power over Ethernet (PoE) devices. It comes with another 2x GbE combo ports. The switch is capable of a total of 240 Watts PoE power budget.

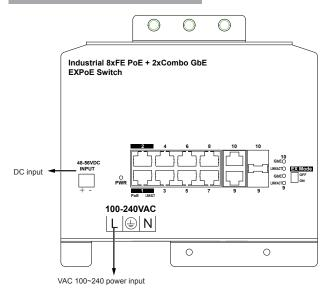
PACKAGE CONTENTS

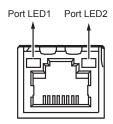
* 1x PoE switch	* 1x Quick Installation Guide
* 1x T25 L-wrench, 4x wall anchors	

⚠ IMPORTANT:

- 1. Install the PoE switch in a ventilated and dry place that is free of electromagnetic source, vibration, moisture, and dust.
- 2. Make sure the ventilation openings on the switch are not blocked.
- 3. Use CAT5 or 5e UTP/STP cables.
- 4. AC input (100~240V/AC, 50~60Hz), for a max. consumption of 250W.

CONNECTION





EX MODE DIP SWITCH

EX ON	Ports 1 & 2 up to 250m PoE distance. When enabled, each port is isolated, but is linked to the uplink ports.	
EX OFF	Normal communication for ports 1 ~ 5.	

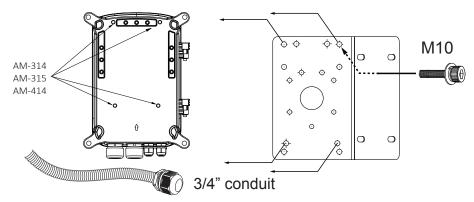
^{*} EX mode in 802.3af (15.4W): camera connection up to 250m@10Mbps via EXPoE ports. * EX mode in 802.3at (24W): camera connection up to 200m@10mbps via EXPoE ports.

LED DEFINITIONS

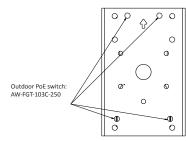
Power	Orange ON	Power is on and normal.
	Orange Off	Power is off.
Link/Act	Green ON	Ethernet port is connected.
	Green Off	No connection.
	Green blinking	Data is being transmitted or received.
GbE	Green ON	Link speed at 1000Mbps.
	Green Off	Link speed at 10/100Mbps.
PoE	Orange ON	Port is linked to a powered device.
	Orange Off	No device is connected.
	Orange blinking	Abnormal power supply is detected.

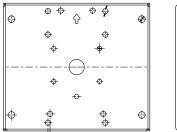
INSTALLATION

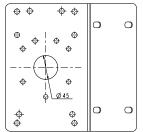
Use the included M10 hex socket screws to secure the power box to a pole-mount or corner mount bracket.



The mounting hole definition is illustrated below. The same mounting hole pattern apply to all pole-mount and corner-mount brackets.







⚠ IMPORTANT:

1. If the need should arise for connecting two outdoor switches, use the uplink ports #9 and #10. If you use PoE ports for cross-switch connections, the 12KV surge protection will not apply.

